# 27090-27091

- 27090 Removal of hip prosthesis; (separate procedure)
- 27091 Removal of hip prosthesis; complicated, including total hip prosthesis, methylmethacrylate with or without insertion of spacer

#### **AMA Coding Guideline**

Surgical Procedures on the Pelvis and **Hip Joint** 

Including head and neck of femur.

Please see the Surgery Guidelines section for the following guidelines:

• Surgical Procedures on the Musculoskeletal System

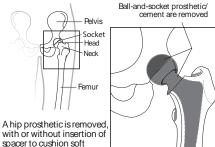
# AMA CPT® Assistant []

27090: Mar 20: 14 27091: Mar 20: 14

## **Plain English Description**

The skin is incised over the old incision line along the lateral aspect of the hip and soft tissue is dissected to reach a previously implanted hip prosthesis. Extensive soft tissue release resulting from scar tissue formation may be required, including partial release of the psoas tendon, partial release of the gluteus maximus insertion, or release of the head of the rectus femoris. The hip is dislocated and the femoral head or femoral head prosthesis is exposed. To remove the acetabular component, the entire pseudocapsule is excised and the acetabular cup is removed. To remove the femoral component, any trochanteric overhang is removed using a high speed burr. Alternatively, a trochanteric osteotomy may be performed. The proximal aspect of the femoral stem is cleared of any visible bone cement or bony overgrowth. Depending on the type of prosthesis, the femoral component may be removed easily using traction or removal may require severing of fibrous or bony ingrowth into the prosthesis using flexible osteotomes or a small burr. Once the femoral component has been sufficiently loosened, it is extracted. The surgical sites are flushed with saline and/or antibiotic solution. Use 27090 for an uncomplicated removal of a hip prosthesis. Use 27091 for a complicated removal, which includes removal of both components of a total hip prosthesis, removal of bone cement (methylmethacrylate), and placement of a spacer when needed. A spacer is typically used when the hip joint has become infected, preventing immediate replacement of the total hip prosthesis.

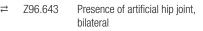




with or without insertion of spacer to cushion soft tissue, simple (27090); complicated (27091)

## ICD-10-CM Diagnostic Codes

ICD	-10-CM Dia	agnostic Codes
7≓	M97.01	Periprosthetic fracture around
		internal prosthetic right hip joint
7≓	M97.02	Periprosthetic fracture around
		internal prosthetic left hip joint
7≓	T84.010	Broken internal right hip prosthesis
7≓	T84.011	Broken internal left hip prosthesis
7≓	T84.020	Dislocation of internal right hip
$ \rightarrow $	T04 001	prosthesis
7≓	T84.021	Dislocation of internal left hip prosthesis
7≓	T84.030	Mechanical loosening of internal
	104.000	right hip prosthetic joint
7≓	T84.031	Mechanical loosening of internal
	10 1100 1	left hip prosthetic joint
7≓	T84.050	Periprosthetic osteolysis of internal
		prosthetic right hip joint
7≓	T84.051	Periprosthetic osteolysis of internal
		prosthetic left hip joint
7≓	T84.060	Wear of articular bearing surface
		of internal prosthetic right hip joint
7≓	T84.061	Wear of articular bearing surface
		of internal prosthetic left hip joint
7≓	T84.090	Other mechanical complication of
		internal right hip prosthesis
7≓	T84.091	Other mechanical complication of
	T0 4 5 4	internal left hip prosthesis
7≓	T84.51	Infection and inflammatory reaction
$ \rightarrow $	TOAFO	due to internal right hip prosthesis
7≓	T84.52	Infection and inflammatory reaction due to internal left hip prosthesis
7	T84.81	Embolism due to internal
<b>V</b>	104.01	orthopedic prosthetic devices,
		implants and grafts
7	T84.82	Fibrosis due to internal orthopedic
	10 1102	prosthetic devices, implants and
		grafts
7	T84.83	Hemorrhage due to internal
		orthopedic prosthetic devices,
		implants and grafts
7	T84.84	Pain due to internal orthopedic
		prosthetic devices, implants and
_		grafts
7	T84.85	Stenosis due to internal orthopedic
		prosthetic devices, implants and
•	T04.0C	grafts Thramhania due to internal
7	T84.86	Thrombosis due to internal
		orthopedic prosthetic devices, implants and grafts
7	T84.89	Other specified complication of
	101.00	internal orthopedic prosthetic
		devices, implants and grafts
$\rightleftharpoons$	Z96.641	Presence of right artificial hip joint
$\rightleftharpoons$	Z96.642	Presence of left artificial hip joint



## **ICD-10-CM Coding Notes**

For codes requiring a 7th character extension, refer to your ICD-10-CM book. Review the character descriptions and coding guidelines for proper selection. For some procedures, only certain characters will apply.

## **CCI Edits**

Refer to Appendix A for CCI edits.

# Facility RVUs

Code	Work	PE Facility	MP	Total Facility
27090	11.69	10.42	2.45	24.56
27091	24.35	17.51	5.13	46.99

#### Non-facility RVUs []

Code	Work	PE Non- Facility	MP	Total Non- Facility
27090	11.69	10.42	2.45	24.56
27091	24.35	17.51	5.13	46.99

# Modifiers (PAR)

Code	Mod 50	Mod 51	Mod 62	Mod 66	Mod 80
27090	1	2	1	0	2
27091	1	2	1	0	2

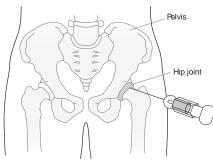
#### **Global Period**

Code	Days
27090	090
27091	090

# 27093-27095

# 27093 Injection procedure for hip arthrography; without anesthesia (For radiological supervision and interpretation, use 73525. Do not report 77002 in conjunction with 73525) 27095 Injection procedure for hip arthrography; with anesthesia (For radiological supervision and interpretation, use 73525. Do not report 77002 in conjunction with 73525) **AMA Coding Guideline** Surgical Procedures on the Pelvis and **Hip Joint** Including head and neck of femur. Please see the Surgery Guidelines section for the following guidelines: Surgical Procedures on the Musculoskeletal System AMA CPT® Assistant D 27093: Jun 12: 14, Aug 15: 6 27095: Jun 12: 14, Aug 15: 6, Jan 16: 11 **Plain English Description** The skin over the injection site is cleansed and a local anesthetic injected. A needle may be inserted into the joint and fluid aspirated with a syringe. The radiopaque substance is then injected into the hip joint. The joint is exercised to help distribute the radiopaque substance. Once the radiopaque substance has been distributed throughout the joint, separately reportable radiographs are obtained. Use code 27093 if the procedure is performed without anesthesia; use 27095 if anesthesia is used.

#### Injection procedure for hip arthrography



For 27093, a special dye is injected into the hip joint capsule to show more detail on an X-ray. Code 27095 if the patient is given anesthesia.

# **ICD-10-CM Diagnostic Codes**

₹	M12.251	Villonodular synovitis (pigmented), right hip
₹	M12.252	Villonodular synovitis (pigmented), left hip
$\rightleftharpoons$	M12.551	Traumatic arthropathy, right hip
${\leftarrow}$	M12.552	Traumatic arthropathy, left hip

$\stackrel{\rightarrow}{\leftarrow}$	M12.851	Other specific arthropathies, not
${\Rightarrow}$	M12.852	elsewhere classified, right hip Other specific arthropathies, not
	M16.0	elsewhere classified, left hip Bilateral primary osteoarthritis of
₹	M16.11	hip Unilateral primary osteoarthritis,
		right hip
₹	M16.12	Unilateral primary osteoarthritis, left hip
	M16.2	Bilateral osteoarthritis resulting from hip dysplasia
${\downarrow}$	M16.31	Unilateral osteoarthritis resulting from hip dysplasia, right hip
₹	M16.32	Unilateral osteoarthritis resulting
	M16.4	from hip dysplasia, left hip Bilateral post-traumatic
$\downarrow$	M16.51	osteoarthritis of hip Unilateral post-traumatic
		osteoarthritis, right hip
₽	M16.52	Unilateral post-traumatic osteoarthritis, left hip
	M16.6	Other bilateral secondary
		osteoarthritis of hip
	M16.7	Other unilateral secondary
		osteoarthritis of hip
₹	M24.151	Other articular cartilage disorders,
$\downarrow$	M24.152	right hip Other articular cartilage disorders, left hip
$\rightleftharpoons$	M24.251	Disorder of ligament, right hip
1↓ 1↓	M24.252	Disorder of ligament, left hip
${\leftarrow}$	M24.351	Pathological dislocation of right
$\rightarrow$	M04 050	hip, not elsewhere classified
÷	M24.352	Pathological dislocation of left hip, not elsewhere classified
⇒	M24.451	Recurrent dislocation, right hip
⇒	M24.452	Recurrent dislocation, left hip
	M24.7	Protrusio acetabuli
$\rightleftharpoons$	M24.851	Other specific joint derangements
		of right hip, not elsewhere
		classified
₽	M24.852	Other specific joint derangements of left hip, not elsewhere classified
$\stackrel{\rightarrow}{\leftarrow}$	M25.151	Fistula, right hip
11 11 11 11 11 11 11	M25.152	Fistula, left hip
$\rightleftharpoons$	M25.251	Flail joint, right hip
$\rightleftharpoons$	M25.252	Flail joint, left hip
${\leftarrow}$	M25.351	Other instability, right hip
⇒	M25.352	Other instability, left hip
⇒	M25.551	Pain in right hip
$\stackrel{\cdot}{\rightarrow}$	M25.552	Pain in left hip
~	M85.68	Other cyst of bone, other site
₹	M89.751	Major osseous defect, right pelvic
₹	M89.752	region and thigh Major osseous defect, left pelvic
		region and thigh
	M91.0	Juvenile osteochondrosis of pelvis
7≓	S73.111	lliofemoral ligament sprain of right
7≓	S73.112	hip lliofemoral ligament sprain of left hip
7≓	S73.121	Ischiocapsular ligament sprain of
	S73.122	right hip Ischiocapsular ligament sprain of
<b>•</b>	010.122	lschiocapsular ligament sprain of left hip
	S73.191	Other sprain of right hip
7≓	S73.192	Other sprain of left hip

#### CPT® Coding Essentials for Orthopedics: Lower Extremities 2021

7≓	T84.030	Mechanical loosening of internal right hip prosthetic joint
7≓	T84.031	Mechanical loosening of internal left hip prosthetic joint
7≓	T84.51	Infection and inflammatory reaction due to internal right hip prosthesis
7≓	T84.52	Infection and inflammatory reaction due to internal left hip prosthesis
7	T84.84	Pain due to internal orthopedic prosthetic devices, implants and grafts
$\rightleftharpoons$	Z96.641	Presence of right artificial hip joint
≓	Z96.642	Presence of left artificial hip joint

# **ICD-10-CM Coding Notes**

For codes requiring a 7th character extension, refer to your ICD-10-CM book. Review the character descriptions and coding guidelines for proper selection. For some procedures, only certain characters will apply.

# **CCI Edits**

Refer to Appendix A for CCI edits.

# Facility RVUs D

Code	Work	PE Facility	MP	Total Facility
27093	1.30	0.56	0.13	1.99
27095	1.50	0.70	0.23	2.43

#### Non-facility RVUs

Code	Work	PE Non- Facility	MP	Total Non- Facility
27093	1.30	5.75	0.13	7.18
27095	1.50	8.00	0.23	9.73

## Modifiers (PAR)

Code	Mod 50	Mod 51	Mod 62	Mod 66	Mod 80
27093	1	2	0	0	1
27095	1	2	0	0	1

## **Global Period**

Code	Days
27093	000
27095	000

 New ▲ Revised 260

≓ Laterality Seventh Character & Male & Female CPT © 2020 American Medical Association. All Rights Reserved.